

Discover the independent Micro Focus software user community where you can share, collaborate, exchange, and grow











SIG Talk: IT Operations - Hybrid Cloud Environments and 3rd Party Tools with OpsBridge October 18, 2018





Welcome to



#VivitSIGTalk





Future topics

SIGTALK

If you are interested in participating as

a SIG Talk speaker for one of our 2018

IT Operation topics or want to suggest

a speaker or topic, please take a

moment to **answer our survey**.

	Date		10	TALK	
	Decembe	SIG TO Disco	alk	ILI	
	- diy 9	12, 2017 Discov	er u	Mari	
S	-oruary 12	Proven	Practices	Moderate Tour Richard B	tor
	13.20	7 Testing T	ractices	Toda	ishop
)	10, 2010	Tips & Tric	ka	Deca	in.
	May 8, 2018	Proven Pray	41	Chris Trimpe	er
ł	June 12, 2018	Tools 8 Tools	inces	Robert Linton	g
	July 10, 2018	Tricks		Mark Ford	$\sqrt{ a }$
	August 14, 2018	Proven Practice	S	hris Schare	\sqrt{A}
	September 11, 2018 October 9, 2018	Tools	Ric	Mard Bish	//
	November 12	Tips & Tricks		Q DeCan	
L	December 11, 2018 To	Proven Practices Pesting Tools	1113	Trimpo	
	77, 2018 Tip	s & Tricks	- dillim	Y Your	
	FTWARE US		Mark For	irigorescu	
	I I I I I II C		101	rd	



YOUR INDEPENDENT MICRO FOCUS SOFTWARE USER

Brought to you by





Hosted By



Rocky Pisto
Vivit Operations Bridge SIG Leader
Vivit Worldwide



Today's Speakers

Today's Speakers:



Gary Brandt
OpsBridge Product Management
Micro Focus



Saumya Upadhyaya OpsBridge Product Management Micro Focus



Nate Rich
IT Operations Practice Expert
StreamWeaver



Bob Johnson Chief Marketing Officer StreamWeaver



Carol Park
OpsBridge Product Engineering
Micro Focus

House Keeping

This "LIVE" session is being recorded
 Recordings are available to all Vivit members

Session Q&A:

Please type questions in the Questions Pane



Webinar Control Panel

Toggle View Window between Full screen/window mode.

Questions



YOUR INDEPENDENT MICRO





Tweet Your Questions

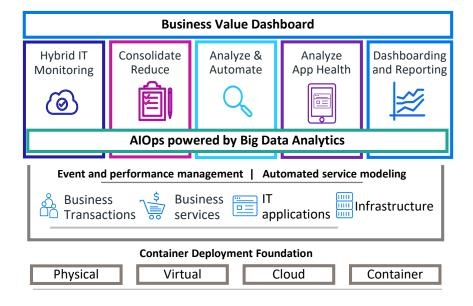


YOUR INDEPENDENT MICRO FOCUS SOFTWARE USER COMMUNITY



Operations Bridge

Automated AIOps for the Digital Enterprise



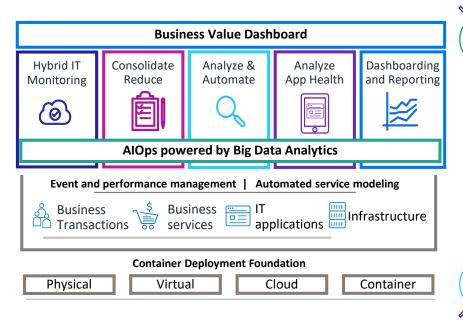
Automate hybrid IT discovery & monitoring

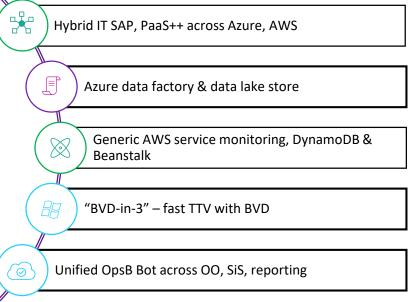
- See health and impact of IT resources across private & public cloud
- Consolidate data and reduce noise
 - Across all data types from 200+ domains, feed signals to AlOps
- Automate AlOps & robotize remediation
 - Build a virtual workforce with automated remedial actions and processes
- Analyze application health
 - Automate anomaly detection and adjust to meet business SLAs
- Customize dashboards & reporting
 - Provide actionable insight in real-time for faster decisions



Operations Bridge – Updates

Advanced containerized IT Monitoring and Analytics







Operations Bridge Cloud Monitoring

NEW IN AUGUST: AWS Generic Collection







100+ SERVICES



GENERIC COLLECTION FOR ALL SERVICES

- DISCOVER all AWS services
- **COLLECT** all or specific metrics from specific service
- LOG all metrics to OpsAgent
- SCALABLE AWS monitoring deploy different services via different agents
- ALERT POLICIES to be created by customer, sample will be provided

ALL SERVICES SUPPORTED

MS_Generic_Discovery

- - > AWS/ApplicationELB
 - AWS/AutoScaling
 - > 🏶 AWS/DynamoDB
 - > # AWS/EBS
 - > 🏶 AWS/EC2
 - > # AWS/ECS
 - > 🟟 AWS/ELB
 - ----
 - > 🏶 AWS/NetworkELB
 - > \mathscr{@} AWS/RDS
 - > # AWS/Redshift
 - > # AWS/S3
 - ✓ AWS/SNS
 - sampletrail
 - stopRDSDB

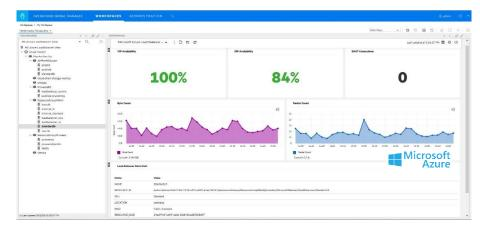


OpsBridge Cloud Monitoring – new capabilities



Automated Hybrid IT discovery, monitoring and analytics

- AWS Management Pack extensions
 - OOTB Cloud PaaS monitoring
 - DB: RDS, Redshift, Dynamo DB
 - AWS Simple Queue Services (SQS)
 - AWS Key Management Service
 - AWS Beanstalk Service
 - Customer extensible content
- Azure Management Pack extensions
 - DB: SQL, Data Lake Store, Data Factory
 - Load Balancer
 - Storage Account service











Data Factory



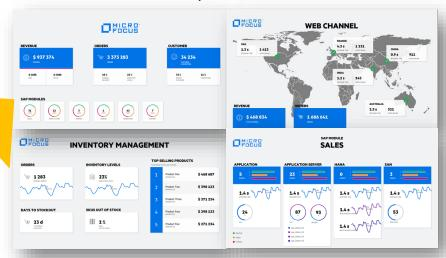


"BVD-in-3" - BVD Quick steps

3 quick and easy steps to a tailored dashboard based on a white-labeled template

- L. download template from our marketplace
- 2. change logo and font in one action
- 3. change design theme and background color





... and hey presto a nice new dashboard is ready. Then it can be adjusted with other data, headlines, etc. as needed.



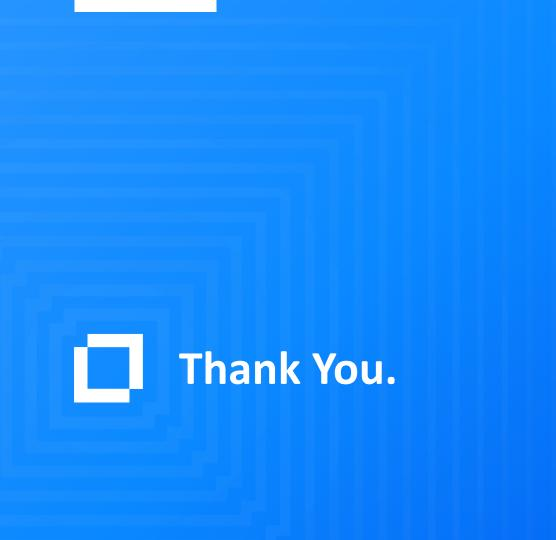




Questions











Optimize Hybrid Cloud Environments with OpsBridge and get 3rd Party Metric, Event, Topology, and Log Data into OpsBridge

Thursday, October 18, 2018

Easily Get 3rd Party Metric, Event, Topology, and Log Data into Micro Focus OpsBridge Suite (OMi)
... in 3 minutes (for real)!

Liberate IT Operations Data

Enabling full-stack visibility with plug-and-play data streaming

Introducing the Speakers



Nate Rich

- Solution Architect at StreamWeaver
- Decades experience in enterprise management
- Micro Focus consultant to several large customers including State Farm, Walt Disney, Sprint/Nextel, Southwest Airlines, CVS



Bob Johnson

- CMO at StreamWeaver
- VP Marketing at ServiceNow + VP SaaS at BMC Software
- 20 years experience in SaaS

Poll Question

How many monitoring tools are deployed in your company?

- 0 1-5
- 06-20
- o 21-50
- o 51+

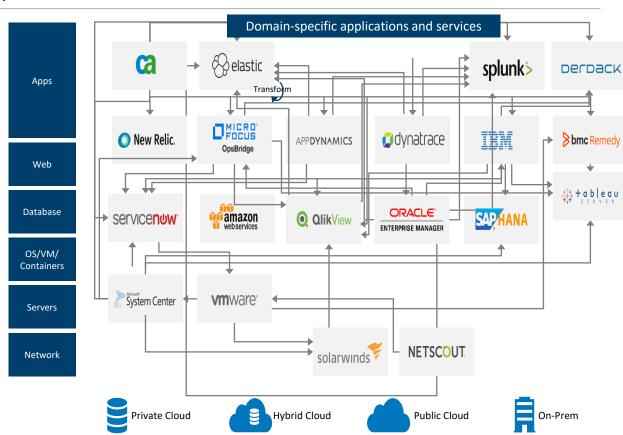
Value of IT Ops Tools: Proportional to Usable Data Available

Number of tool-to-tool integration permutations is enormous!

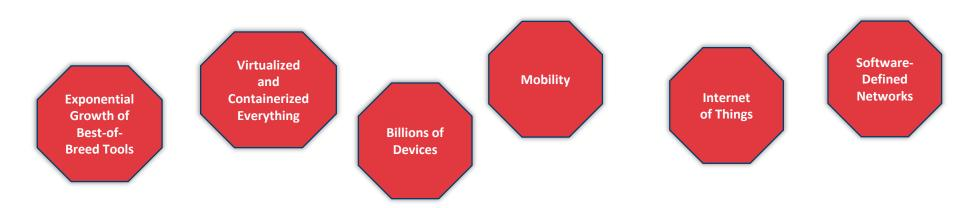
Focus on the business, not on data acquisition

Easy data access → seamless experience + visibility across your entire IT estate

Creating and maintaining separate integrations doesn't scale & ties up dev resources



And the Challenge is Only Becoming Worse ...



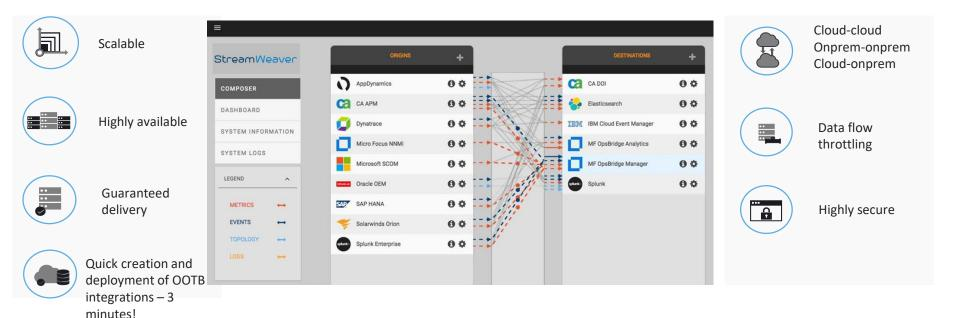
Divorce yourself from the incoming exponential increase in # of tools, # of sources, amount of data, and diversity of data types

Universally distribute your valuable "best-of-breeds" ops data without need to create / maintain APIs

Consume the data in the format required by your dashboard tools, including Mirc

StreamWeaver: Liberate Operations Data to Enable Full Stack Visibility

Systematic, automated approach to streaming valuable operations data from all domains and all clouds to the applications and teams best positioned to achieve desired business outcomes



Enterprise Proven, Partner Friendly

that data is a source of knowledge, so it makes disparate data sources available in real time so that IT operations can ensure that service quality is maintained."

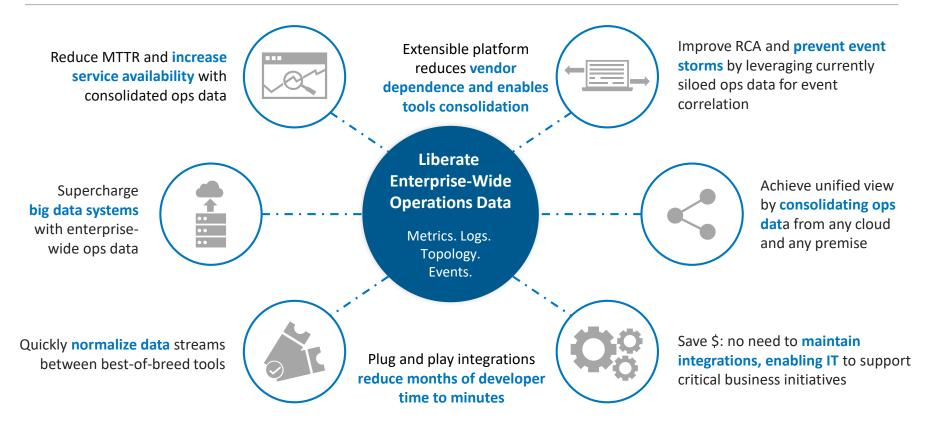


Roy Illsley, Principal Analyst, Infrastructure Solutions





StreamWeaver Supercharges Existing Investments



Tool Support Roadmap

	Sources		Destinations		
Today	 AppDynamics CloudWatch Aternity AWS CA APM CA UIM Dynatrace AppMon 	 Dynatrace DC RUM Elastic Stack ExtraHop Micro Focus APM Micro Focus NNMi Microsoft SCOM NetIQ 	 Oracle EM Cloud Control SAP Introscope SAP HANA/SolMgr SolarWinds Splunk VMWare vROPs 	 Apache Kafka CA Operational Intelligence (CA OI) Elastic Stack Elastic Stack / Elasticsearch IBM Cloud Event Management 	 IBM Predictive Insights Micro Focus OpsBridge Suite (OMi/OBM/OBA) Splunk
2018	Dynatrace SaaS/ManagedFoglight	IBM ITM/NetcoolNetScout	Pivotal Cloud Foundry	QlikView EnterpriseInflux DB	VMWare vCenter Operations
2019	 BMC Patrol CA Spectrum Check MK DataDog Docker GM Predix Google Cloud 	 Graphite IBM Cloud Icinga Lightbend Micro Focus SiteScope Microsoft Azure 	 Nagios Nutanix Prometheus ServiceNow SumoLogic xMatters Zabbix 	 Oracle Cloud Manager Lightbend OpsClarity 	Don't see a tool? We'll have it ready by the time your PO arrives!

Why buy it when I can build it?



Return on investment



Speed to integration and results

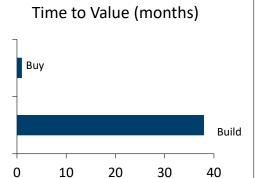


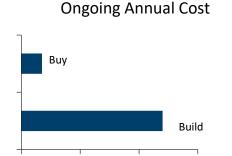
On-going commitment to build and maintain



Enterprise functionality

- Missed events guaranteed delivery of data
- Backpressure/throttling of data stream
- Resilience and high availability no single
- point of failure



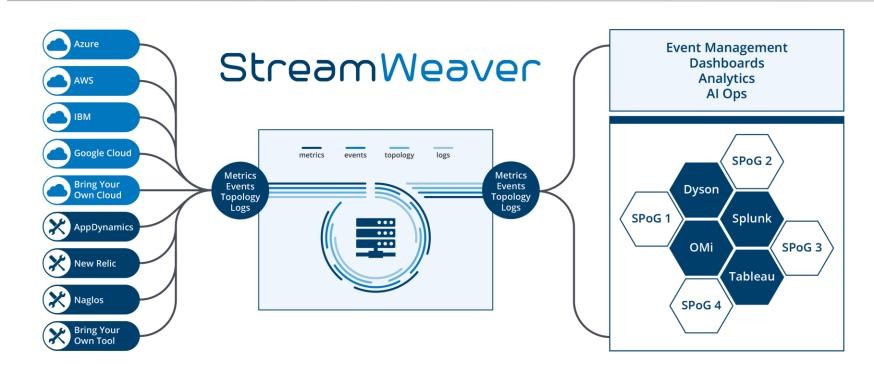


\$200,000 \$400,000 \$600,000

	Year 1	Year 2+
# of source tools	10	1
# of destination tools	3	1
% of possible integrations required	50%	
New integrations necessary	15	7
# of updates to SDK per year		1

\$0

Finally ... Enterprise Data is Useful and Actionable!



LIBERATE OPS DATA

VISIBILITY INTO ENTIRE IT ESTATE

ACCELERATE REMEDIATION

CONTINUOUSLY IMPROVE

StreamWeaver Platform Demonstration + Download Reminder

9 Mediators on Marketplace:

/itom/content/ (search StreamWeaver)



Questions & Answers

Please type your questions in the questions pane



Upcoming Vivit Webinars

November 6, 2018

Founders Spotlight Series: Vivit Director and Leader, Bob Crews
9:00 - 10:00 AM PST (Los Angeles), 12:00 - 1:00 PM EST (New York), 18:00 - 19:00 CET (Frankfurt)
https://www.vivit-worldwide.org/events/EventDetails.aspx?id=1148963&group=

November 7, 2018

ALM JIRA & Beyond: Reporting Across Teams and Tools through Synchronization
7:00 - 8:00 AM PST (Los Angeles), 10:00 - 11:00 AM EST (New York), 16:00 - 17:00 CET (Frankfurt)
https://www.vivit-worldwide.org/events/EventDetails.aspx?id=1155304&group=

November 15, 2018

SIG Talk: IT Ops - How Micro Focus Adoption Readiness Tool saves us 3 months of every year details to come soon



Vivit SIG Talk

- Complete the short survey
- For more information, go to:

https://www.vivit-worldwide.org/page/2018ITOMSIGTalk

#VivitSIGTalk





